COMPLIANT



Precision Rotative Transducers, Conductive Plastic, Economic Series (ECO)



The "ECO" models are a comprehensive range of rational motion transducers for industrial applications.

All mechanical and electrical parameters can be adapted to meet your specifications.

FEATURES

- Size 05 09 13 are available
- Long life up to 30 million cycles
- Accuracy ± 1 % down to ± 0.25 %
- Bush or servo mounting types
- Rear mounted terminals
- Following MIL-R-39023 and NFC 93-255 requirements
- Material categorization: For definitions of compliance please see <u>www.vishay.com/doc?99912</u>

QUICK REFERENCE DATA						
Sensor type ROTATIONAL, conductive plastic						
Output type	Output by turrets					
Market appliance	Industrial					
Dimensions	Various sizes					

SIZE	0		09		09 13			
MODEL	50 ES	50 CB	78 ES	78 CS	78 CB	156 ES	156 CS	156 CB

ELECTRICAL SPECIFICATIONS								
Theoretical electrical angle (TEA)	Actual electrical angle (AEA) - 2°							
Independent linearity (over TEA)		: 1 % dard)		$B \le \pm 0.5 \%$ (special)		C ≤ ± 0.25 % (special)		
Actual electrical angle (AEA)	330°	' ± 5°		340° ± 5°		350° ± 5°		
Ohmic values (R _T)		1 kΩ - 5 kΩ - 10 kΩ - on request other values						
Ohmic value tolerances at 20 °C	± 10 %	± 20 %	± 10 % ± 20 %		± 10 %	± 20 %		
Output smoothness				≤ 0.05 %				
Maximum power rating at 70 °C	0.2	2 W		0.3 W		0.5 W		
Wiper current			Recommend	ed: a few µA - 1 mA max	c. (continuous	s)		
Tap (current or voltage)	N	IA		1 (on ı	request)			
Resistance load on wiper	Minimum 10 ³ x R _T							
End voltage	≤ 0.2 %	.2 % ≤ 0.5 % ≤ 0.2 % ≤ 0.5 %		≤ 0.5 %	≤ 0.2 %	≤ 0.5 %		
Insulation resistance	≥ 1000 MΩ, 500 V _{DC}							
Dielectric strength	≥ 500 V _{RMS} , 50 Hz							

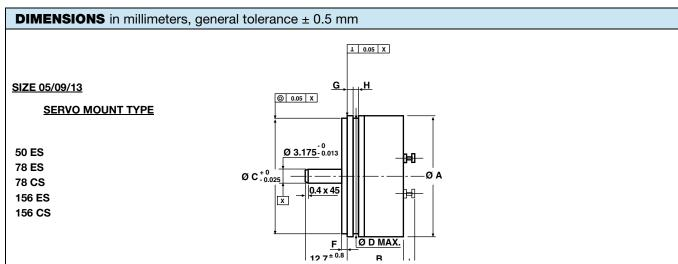
MECHANICAL SPECIFICATIONS								
Mechanical angle (MA)		360° continuous						
On request: stops	N	IA		340° ± 3°			350° ± 3°	
Mounting type	Servo	Bushing	Se	rvo	Bushing	Sen	/0	Bushing
Shaft guiding	Ball bearings	Sleeve bearings	Ball bearings	Sleeve bearings		Ball bearings	Sleeve bearings	
Shaft		Stainless steel						
Housing				Plastic	moulding			
Termination				Tu	rrets			
Wiper			Prec	ious metal m	nulti-finger co	ontact		
Starting torque (N.cm)	≤ 0.2	≤ 0.5	≤ 0.2 ≤ 0.5 ≤		≤ 0.2	≤	0.5	
Torque on stops (N.cm)		50						
Weight (g)	5 ± 2	8 ± 2	13 ± 2	17	± 2	29 ± 2	34	1 ± 2
Moment of inertia (g cm ²)	≤ (≤ 0.5 ≤ 1 ≤ 2						

Revision: 02-Aug-12 1 Document Number: 54007

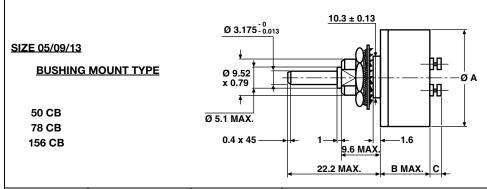


Vishay Sfernice

PERFORMANCE								
Life (10 ⁶ cycles)	e (10 ⁶ cycles) 30 (on ES models) 20 (on CS and CB mode							
Temperature range	- 55 °C to + 125 °C							
Climatic category	55/12	25/04						
Speed rotation (RPM)	600 (on ES models) 150 (on CS and CB models)							
Sine vibration on 3 axes	1.5 mm or 20 g from 10 Hz to 2000 Hz							
Mechanical shocks on 3 axes	50 g - 11 ms - half sine							

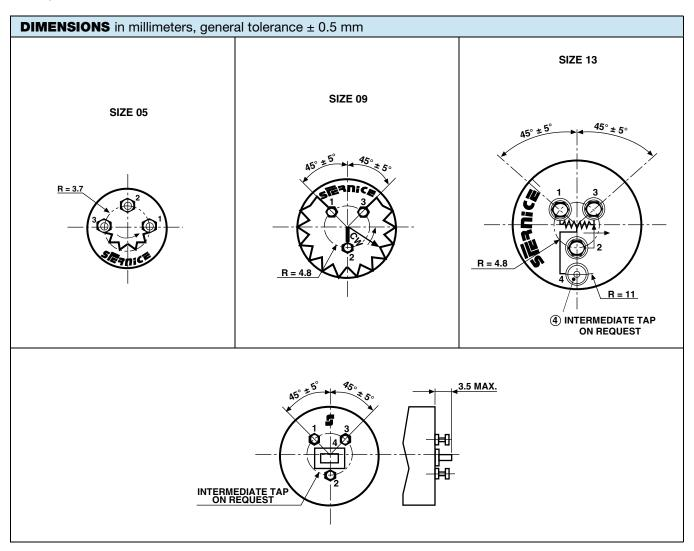


DIMENSIONS	DESIGNATION -	SIZE 05	SIZE	: 09	SIZE 13		
DIMENSIONS	DESIGNATION	50 ES	78 ES	78 CS	156 ES	156 CS	
ØA	Ø housing	12.7	22.2		22.2 33.3		.3
В	Length	13.0	13.5		13.5		.0
ØС	Ø pilot	9.525	19.05		30.16		
Ø D max.	Ø groove	11.45	19.64		19.64 30.9		.9
F	Flange thickness	1 ± 0.1	1.6 ± 0.1				
G	Shoulder	1.2 ± 0.1	1.6 ± 0.1				
Н	Dia. of groove	1.2 ± 0.2					
I max.	Height of the turret	2.5	2.	5	3.	6	



DIMENSIONS	DESIGNATION	SIZE 05	SIZE 09	SIZE 13
DIMENSIONS	DESIGNATION	50 CB	78 CB	156 CB
ØA	Ø housing	12.7	22.2	33.3
B max.	Length	11	11.5	16
C max.	Height of the turret	2.5	2.5	3.6

Vishay Sfernice



ORDER	ORDERING INFORMATION/DESCRIPTION										
ECO	78	E	S	Α	Т	103	e4				
SERIES	MODEL	TYPE	FIXATION	LINEARITY CODE	TAP	OHMIC VALUE	LEAD FINISH				
		E = Ball bearings C = Sleeve bearings	S: Servo B: Bushing	A: ± 1 % B: ± 0.5 % C: ± 0.25 %	On request T: Voltage U: Current position to be specified	First 2 digits are significant numbers 3 rd digit indicates number of zeros					

Special characteristics and designs on request

SAP PART NUMBERING GUIDELINES							
ECO	78CB	С	502				
SERIES	MODEL	LINEARITY	OHMIC VALUE				



Legal Disclaimer Notice

Vishay

Disclaimer

ALL PRODUCT, PRODUCT SPECIFICATIONS AND DATA ARE SUBJECT TO CHANGE WITHOUT NOTICE TO IMPROVE RELIABILITY, FUNCTION OR DESIGN OR OTHERWISE.

Vishay Intertechnology, Inc., its affiliates, agents, and employees, and all persons acting on its or their behalf (collectively, "Vishay"), disclaim any and all liability for any errors, inaccuracies or incompleteness contained in any datasheet or in any other disclosure relating to any product.

Vishay makes no warranty, representation or guarantee regarding the suitability of the products for any particular purpose or the continuing production of any product. To the maximum extent permitted by applicable law, Vishay disclaims (i) any and all liability arising out of the application or use of any product, (ii) any and all liability, including without limitation special, consequential or incidental damages, and (iii) any and all implied warranties, including warranties of fitness for particular purpose, non-infringement and merchantability.

Statements regarding the suitability of products for certain types of applications are based on Vishay's knowledge of typical requirements that are often placed on Vishay products in generic applications. Such statements are not binding statements about the suitability of products for a particular application. It is the customer's responsibility to validate that a particular product with the properties described in the product specification is suitable for use in a particular application. Parameters provided in datasheets and/or specifications may vary in different applications and performance may vary over time. All operating parameters, including typical parameters, must be validated for each customer application by the customer's technical experts. Product specifications do not expand or otherwise modify Vishay's terms and conditions of purchase, including but not limited to the warranty expressed therein.

Except as expressly indicated in writing, Vishay products are not designed for use in medical, life-saving, or life-sustaining applications or for any other application in which the failure of the Vishay product could result in personal injury or death. Customers using or selling Vishay products not expressly indicated for use in such applications do so at their own risk. Please contact authorized Vishay personnel to obtain written terms and conditions regarding products designed for such applications.

No license, express or implied, by estoppel or otherwise, to any intellectual property rights is granted by this document or by any conduct of Vishay. Product names and markings noted herein may be trademarks of their respective owners.

Material Category Policy

Vishay Intertechnology, Inc. hereby certifies that all its products that are identified as RoHS-Compliant fulfill the definitions and restrictions defined under Directive 2011/65/EU of The European Parliament and of the Council of June 8, 2011 on the restriction of the use of certain hazardous substances in electrical and electronic equipment (EEE) - recast, unless otherwise specified as non-compliant.

Please note that some Vishay documentation may still make reference to RoHS Directive 2002/95/EC. We confirm that all the products identified as being compliant to Directive 2002/95/EC conform to Directive 2011/65/EU.

Vishay Intertechnology, Inc. hereby certifies that all its products that are identified as Halogen-Free follow Halogen-Free requirements as per JEDEC JS709A standards. Please note that some Vishay documentation may still make reference to the IEC 61249-2-21 definition. We confirm that all the products identified as being compliant to IEC 61249-2-21 conform to JEDEC JS709A standards.

Revision: 02-Oct-12 Document Number: 91000